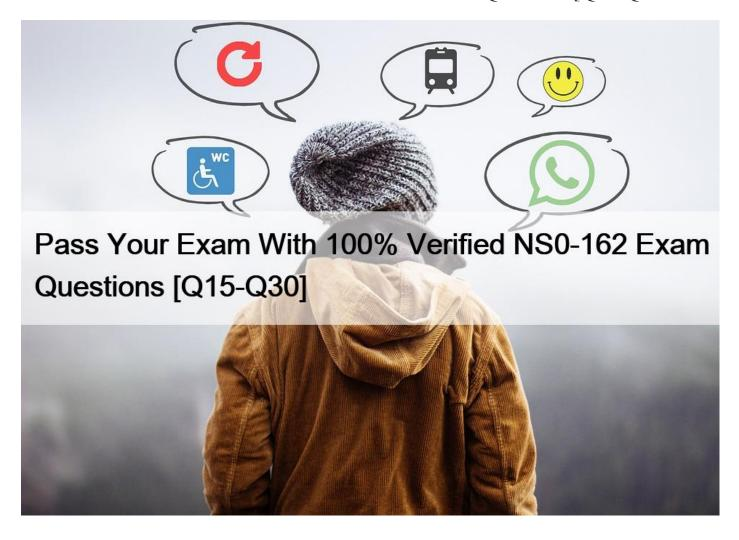
# Pass Your Exam With 100% Verified NS0-162 Exam Questions [Q15-Q30



Pass Your Exam With 100% Verified NS0-162 Exam Questions NS0-162 Dumps PDF - NS0-162 Real Exam Questions Answers

# NetApp NS0-162 Exam Certification Details:

Exam RegistrationPEARSON VUEExam NameData Administrator ONTAPRecommended TrainingONTAP Cluster Fundamentals (WBT)

ONTAP Cluster Administration (ILT)

ONTAP Data Protection Fundamentals (WBT)Sample QuestionsNetApp NS0-162 Sample QuestionsExam Price\$150 USDDuration90 minutes

## **NEW QUESTION 15**

#### Exhibit.



You are caching on-premises ONTAP volumes into the cloud with Cloud Volumes ONTAP as shown in the exhibit. In this scenario, which two protocols are supported? (Choose two.)

- \* SMB
- \* NVMe
- \* ISCSI
- \* NFS

#### **NEW QUESTION 16**

What are the two capabilities of an SVM administrator? (Choose two.)

- \* to create LUNs
- \* to create new users
- \* to delete snapshot copies
- \* to delegate an aggregate to the SVM

# **NEW QUESTION 17**

All SMB users are reporting that their network share performance Is slow on a new NetApp FAS500f HA pair.

You determine that the users have converged network adapters (CNAs) with flow control enabled and no option to disable.

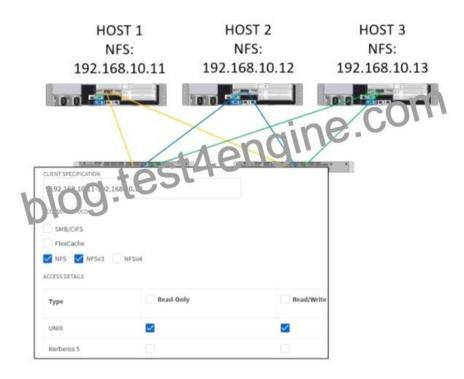
In this scenario, which two flow control settings are recommended on the NetApp ONTAP physical ports?

# (Choose two.)

- \* Disable flow control end-to-end on data network ports.
- \* Enable flow control end-to-end on cluster network ports.
- \* Enable flow control end-to-end on data network ports.
- \* Disable flow control end-to-end on cluster network ports.

## **NEW QUESTION 18**

Exhibit.



You recently added a new ESXi host to your VMware vSphere cluster. However, you cannot mount any of the existing NFS datastores to the host. Referring to the exhibit, which action solves the problem?

- \* Add NFSv4 to the access protocols.
- \* Enable Kerberos in the export policy.
- \* Add SMB/CIFS to the access protocols.
- \* Add HOST 3's IP address to the NFS export policy.

# **NEW QUESTION 19**

Exhibit.

Miss————–

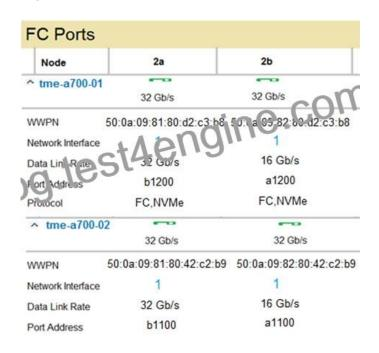
You have an ONTAP 9.8 cluster. After network maintenance, the LIF that is shown in the exhibit is not always on a correct port and is unreachable by users until the LIFs are moved to port eOc or eOd on either storage node.

In this scenario, which action should you take to ensure that the LIF only fails over to the correct ports?

- \* Create a DNS load balancing zone.
- \* Split the broadcast domain.
- \* Create an IPspace.
- \* Change the LIFs failover policy to sfo-partner-only.

# **NEW QUESTION 20**

Click the Exhibit button.



Referring to the exhibit, a customer is experiencing performance problems on an SVM supporting NVMe/FC. You review the physical FC ports that are connected into the 32 Gbps switches for cluster tme-a700.

In this scenario, what is causing the performance problems?

- \* Port 2b has two many LIFs running across the physical port.
- \* Port 2b has a 16 Gbps SFP+ installed.
- \* Port 2a needs more network interfaces added to the physical port.
- \* Port 2a needs a 16 Gbps SFP+ installed.

#### **NEW QUESTION 21**

Your company wants their newly Installed ONTAP system to automatically send telemetry data to NetApp to provide early notification of any security risks, bug fixes, and ONTAP updates. Furthermore, In case of hardware failures, a support case should be opened automatically at NetApp.

Which two NetApp components satisfy the requirements? (Choose two.)

- \* Cloud Insights
- \* Active IQ
- \* ONTAP AutoSupport
- \* Active IQ Unified Manager

Cases can be initiated automatically by our systems installed at customer sites via our ActiveIQ/AutoSupport technology. Source: https://mysupport.netapp.com/site/info/policies-and-offerings

## **NEW QUESTION 22**

On FAS systems, FlexCache volumes are typically used for which type of workload?

- \* read-intensive NAS workloads
- \* write-intensive SAN workloads
- \* read-intensive SAN workloads
- \* write-intensive NAS workloads

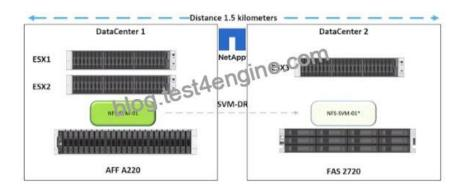
## **NEW QUESTION 23**

Your company requests that the monthly performance data of your ONTAP 9.8 cluster be exported to a CSV file for further processing. In this scenario, which three NetApp products satisfy this requirement? (Choose three.)

- \* Active IQ Unified Manager
- \* Cloud Insights
- \* Active IQ Config Advisor
- \* ONTAP System Manager
- \* Active IQ OneCollect

#### **NEW OUESTION 24**

Exhibit.



You have an SVM-DR relationship as shown in the exhibit. You are given a new requirement to use SnapMirror Synchronous (SMS) for the data volumes In NFS-SVM-01.

In this scenario, which solution Is supported to enable SMS in ONTAP 9.8 software?

- \* Set up new SM-S relationships from the AFF A220 to a new destination.
- \* Set up new SM-S relationships from the FAS2720 to a new destination.
- \* Set up NetApp Cloud Sync with a cloud broker in AWS to replicate to a new destination.
- \* Modify the existing SVM-DR policy to use sync mode.

# **NEW QUESTION 25**

Your company wants to Increase access security In both their NFS and ISCSI environments. Currently ISCSI Is not authenticated and NFS relies only on export policies for security.

Which two enhancements do you use to satisfy this new criteria? (Choose two.)

- \* Enable Kerberos for NFS exports.
- \* Enable Kerberos for iSCSI LUN access.
- \* Enable Challenge-Handshake Authentication Protocol (CHAP) for NFS exports.
- \* Enable Challenge-Handshake Authentication Protocol (CHAP) for ISCSI LUN access.

## **NEW QUESTION 26**

#### Exhibit.

	Logical	Status	Network	Current	Current	Is
server	Interface	Admin/Oper	Address/Mask	Node	Port	Home
Cluster				moo		
	Cluster1_N	ode1_Clus1	in	COIII		
		up/up	169,234 wh/00 attite 0/ 60	Cluster1_Node		
	Cluster! N	odels Claude	tyena.		e0a	false
	5 - 4	Tul Alle	169.254.69.110/16	Cluster1 Node	1 Clus2	
	h10	4.			e0b	false
	Clumer N	dde2_Clus1				
		up/up	169.254.64.19/16	Cluster1_Node	1000	and a view
	Cara in the second conservation				e0a	false
	Cluster1_N	1000	450 054 000 0044	2		
		up/up	169.254.238.93/16	Cluster1_Node		6-1
					e0b	false

After an ONTAP upgrade, you notice that several cluster LIFs are not on their home ports as shown in the exhibit.

Which LIF option would change this outcome?

- \* the subnet-name option
- \* the failover-policy option
- \* the auto-revert option
- \* the data-protocol option

## **NEW QUESTION 27**

When you set up an ONTAP cluster, which two SVM types are automatically created? (Choose two.)

- \* admin
- \* node
- \* data
- \* cluster

# **NEW QUESTION 28**

You are performing an ONTAP upgrade with an intercluster data protection SnapMirror relationship in this scenario, which two steps must be performed before an NDU? (Choose two.)

- \* SnapMirror operations must be suspended.
- \* The destination cluster must be upgraded first.
- \* The source cluster must be upgraded first.
- \* SnapMirror operations must be broken.

# **NEW QUESTION 29**

Click the Exhibit button.

Referring to the exhibit, what happens to the space in the volume if the Space Reserve option is set to "Enable"?

- \* The LUN does not use any space from the volume since it is thin provisioned.
- \* The volume grows by 100 GB to handle the LUN size of 100 GB.

- \* The volume shows that 100 GB has been allocated to the LUN.
- \* The volume shrinks by 100 GB to provide the LUN 100 GB of space to use.

#### **NEW QUESTION 30**

You have a FAS8200 serving a dataset with a high volume of random reads. The dataset is highly optimized by deduplication and compression.

In this scenario, which compression setting provides both high performance and storage efficiency?

- \* compression disabled
- \* secondary compression
- \* aggregate compression
- \* adaptive compression

NetApp NS0-162 Exam Topics: SectionObjectivesNetworking-Describe how to use network components.

- $-Demonstrate\ knowledge\ of\ how\ to\ troubleshoot\ network\ components. Logical\ Storage-Describe\ how\ to\ use\ logical\ storage\ features.$
- -Describe NetApp storage efficiency features.
- -Describe NetApp ONTAP Data Fabric solutions. Storage Platforms-Describe knowledge of physical storage systems.
- -Describe software-defined on-premises or cloud storage systems.
- -Describe how to upgrade or scale ONTAP clusters. Data Protection-Describe how to use ONTAP data protection solutions.
- -Describe how to use SnapMirror.
- -Identify MetroCluster concepts.SAN Solutions and Connectivity-Describe how to use SAN solutions.
- -Demonstrate knowledge of how to troubleshoot SAN solutions. Security-Describe protocol security.
- -Describe security hardening.
- -Describe inflight or at rest encryption.
- -Identify SnapLock concepts.

NS0-162 Dumps 100 Pass Guarantee With Latest Demo: https://www.test4engine.com/NS0-162\_exam-latest-braindumps.html]